

REVISED NSE MARKET STRUCTURES

June 2018

Table of Contents



1	Overview	
2	Current Market Structure	
3	New Market Structure	
4	Trading Schedule	
5	Changes	
6	Screenshots	
7	Rule Amendments	

Overview

1

Enhancements have been made to the Equities Market Structure to enhance it's pricing efficiency and depth.

2

The Market Structure will include regulatory and technological changes in order to drive a more competitive market.

3

The Exchange is introducing opening and closing auctions with imbalance sessions as an efficient price setting mechanism.

4

The new market structure creates a level playing field for all market participants and allows for deploying new strategies.

The hybrid nature of the market will facilitate reduced spreads, best execution and boost liquidity.

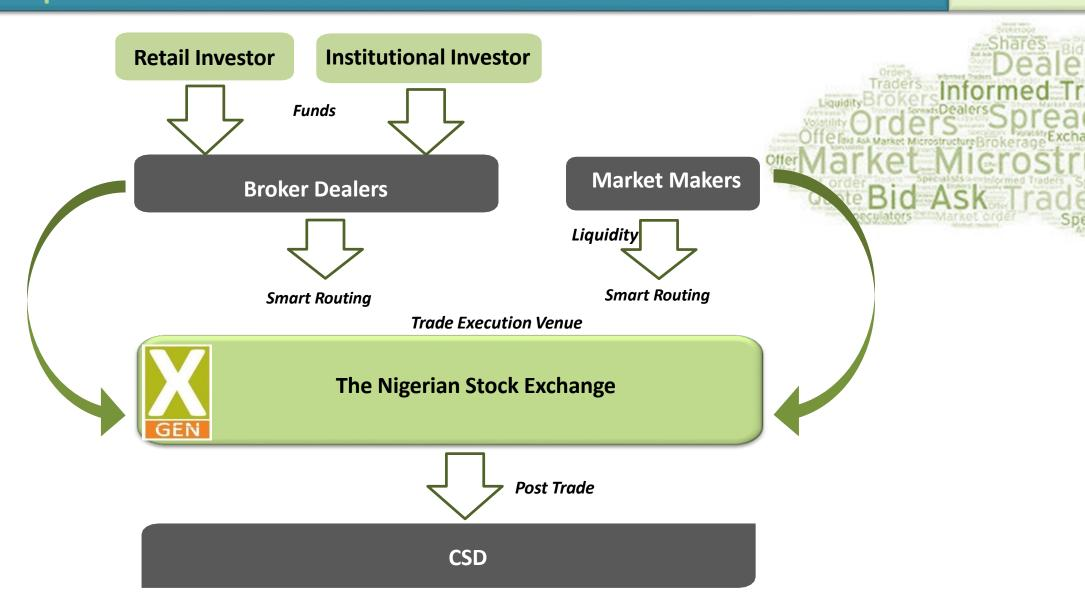
5

Institutional and retail investors will enjoy lower execution costs while issuers will benefit from potentially cheaper cost of capital.

6

Trading on The NSE





Current Equities Market Structure



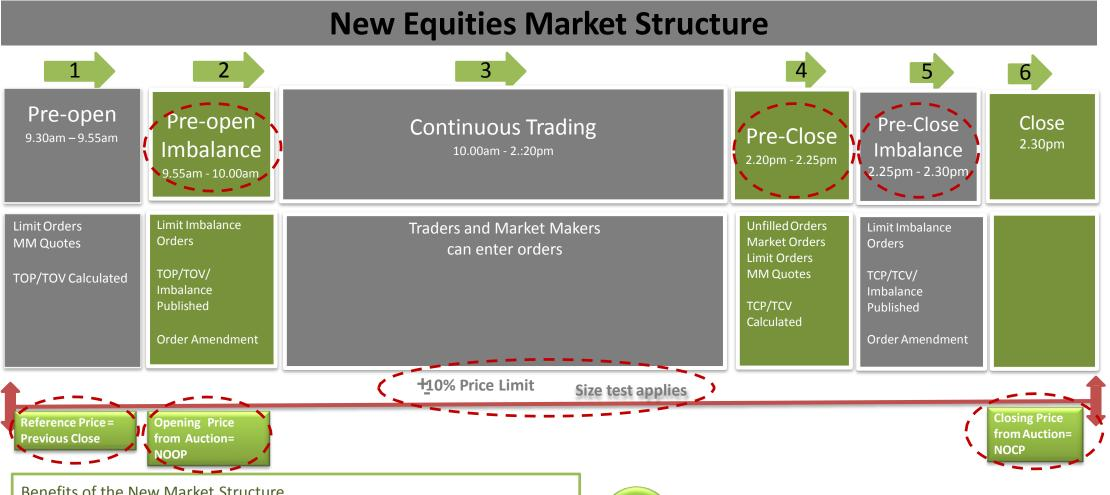
Current Equities Market Structure



DOWN

New Equities Market Structure





Benefits of the New Market Structure

- Enables market makers to enhance liquidity and reduce imbalances
- Enhances pricing (Reduces spread)
- Dampens volatility around the open & close auctions and during continuous trading.



Maximum upward price movement in one day is 10%



Maximum downward price movement in one day is 10%



Trading Schedule



SESSION	TIME	PARTICIPANT	ORDER TYPE	ACTIVITIES	ORDER DURATION	PRICE LIMIT
			Limit	Order Entry/Amendment/Withdrawal Calculate TOP/TOV (visible to Market Control)	Good Till Open	
Pre-Open	9:30		Quotes		Good Till Date	
					Day	
Pre-Open IO	9:55		IO Order Entry Imbalance IO Order Amendment (on Improvement	IO Order Amendment (on imbalance side) Price	Session	Minimum Market Trade Quantity Required for price setting in all sessions
			Limit	Order Entry/Amendment/Matching	Immediate	rad
			Market	1	Day	e Q
			Crossing		Good Till Date	uan
o T !!	40.00		Negatiated		Pre-close	tity
Continuous Trading	10:00		Negotiated Private			Req
		MM, Traders	FAK			+/-10%
			FOK	-		ed fo
			AON			or pr
			Quotes			ice
			Market	Order Entry	Good Till Close	sett
Pre-Close	14:20		Limit	Calculate TCP/TOV (visible to Market Control)	Good Till Date	ing i
			Quotes		Day	n <u>a</u>
Pre-Close IO	14:25		Imbalance	Publish TOP/TOV/Order Imbalance IO Order Entry IO Order Amendment (on imbalance side) Price Improvement One side MM orders	Session	l sessions
Close	14:30		-		-	
End Of Day	15:00		-		-	

Changes



Trading Session/Times	 Pre-open auction time reduced by 10mins to run from 9.30am to 10am. All market participants can take part in this session Continuous trading now starts from 10am and ends 2.20pm Pre-open adjust session and Pre-close adjust sessions removed. Pre-close session added. This session will last for 10mins and all market participants can take part in the session.
Imbalance Session	 As part of the pre-open, 5 minutes imbalance session is now included to address imbalances at the open and close A buy/sell imbalance indicates the existence of more orders to buy/sell at a the theoretical price to be filled than there are offsetting sell/buy orders Imbalance order type is received during this session on the other side of the imbalance to add liquidity Imbalance orders are limit type orders and have least priority during uncrossing Theoretical Price/Volume and Imbalance indicators will be displayed from the beginning of imbalance session During IO session, existing orders can be amended but not deleted Order amendment is only allowed for orders on the side of the book which will address the order imbalance. New price of amended order can only be price at TOP or better (Price Improvement) Imbalance orders can be priced at or better than theoretical price and can participate in determining theoretical price If auction book is empty/ there are no imbalance, imbalance order entry is not allowed
Participants	 Agency traders and market makers can participate in all sessions. No market participant has prior view of order book Market makers no longer have sole view of adjust sessions to address imbalance
Minimum Trade Quantity	 Size Test under pricing methodology rule now applies across all sessions including auctions There must be at least one potential trade that meets the Minimum Market Trade Quantity threshold in order for the Theoretical Opening Price and Theoretical Opening Volume to be set during the auction.
Limit Up Limit Down (LULD)	 10% LULD rule now applies across market sessions Maximum Daily Upward movement now 10% as against 10.25% in previous structure Maximum Daily Downward Movement now 10% as against 9.75% in previous structure

Changes



Reference Price	Currently should an Open Price be set on the transition to Continuous Trading, the Reference Price is updated from Previous Close Price to that Open Price. This will no longer be the case. The Reference Price will remain set to the Previous Close Price for the whole of the trading day				
Theoretical Information	 TOP/TOV will be calculated but not published during the Pre Open and Close Sessions TOP/TOV will be published from the beginning of the imbalance sessions till the end of the open and close auction 				
Opening and Closing Price	NSE is introducing the NSE Official Open/Close Price (NOOP). The NOOP/NOCP is established from the opening/closing match, i.e. the Open/close Price is not set to the Previous Close Price/Last Sale Trade. This occurs when at least one trade at the TOP/TCP satisfies the Minimum Market Trade Quantity threshold during the opening/closing match				
Market Orders	During Pre-Open Auction Market Orders are not accepted During Pre-Close Market Orders are accepted				
Auction Matching Priority	PRIORITY ORDER TYPE ALLOCATION PRIORITY 1st Market Orders* ORDER TYPE, PRICE, TIME 2nd Limit Orders ORDER TYPE, PRICE, TIME 3rd Imbalance Orders ORDER TYPE, PRICE, TIME ➤ Market orders are not allowed during Pre-open ➤ Matching priority during Continuous Trading will remain Price, Cross, Time.				
Market Maker Quotes	 Market Makers are no longer allowed to enter one-sided order except to address imbalances during imbalance session If a Market Maker buy or sell order fully executes then the Market Makers order on the other side of the book will be withdrawn If a Market Maker buy or sell order is withdrawn then the Market Makers order on the other side of the book will be withdrawn During the imbalance sessions, MMs are allowed one-sided order entries 				
Order Book Depth	> Depth of order book during auction will no longer be visible to all market participants				

Simulations



1.0 Determining Imbalance

Table 1 - Order Book by order end of the PRECLOSE session

Market Order

→MEV

ORDER NO	QUANTITY	PRICE	PRICE	QUANTITY	ORDER NO
7	20,000		1.00	10,000	3
2	25,000	1.03	1.03	60,000	5
4	10,000	1.02			
6	20,000	1.02			
1	50,000	1.01			

TCP/TCV is calculated from beginning of the auction session

Table 2- Aggregates Order Book at the end of PRECLOSE Session

PRICE	CUMULATIVE BUY	CUMULATIVE SELL	TRADEABLE	IMBALANCE
1.03	45,000	70,000	45,000	25,000 (S)
1.02	75,000	10,000	10,000	65,000 (B)
1.01	125,000	10,000	10,000	115,000 (B)
1.00	125,000	10,000	10,000	115,000 (B)

This results in a TCP of 1.03 and a TCV of 45,000.

The imbalance is on the sell side hence there is a Sell Imbalance. The Sell Imbalance is 25,000. Only imbalance buy orders with a price greater than or equal to 1.03 will be accepted.

Existing limit orders can only be amended to a price greater than or equal 1.03, i.e. the TCP.

1.1 Allocation sequence at end of auction

TCP/TCV is now published

The order book is as illustrated in Table 1

The imbalance is as illustrated in Table 2

Enter following IO orders during the IO session:

(#8) with a price of 1.03 and a quantity of 10,000.

(#9) with a price of 1.04 and a quantity of 15,000

Table 3 – Order Book by order during PRECLOSE IO

ORDER NO	QUANTITY	PRICE	PRICE	QUANTITY	ORDER NO
7	20,000		1.00	10,000	3
9	15,000	1.04	1.03	60,000	5
2	25,000	1.03			
8	10,000	1.03			
4	10,000	1.02			
6	20,000	1.02			
1	50,000	1.01			

The TCP is 1.03.

Allocation sequence :

IO-Least priority

- •Order #7 trades with order #3 with a price of 1.03 and a quantity of 10,000
- •Order #7 trades with order #5 with a price of 1.03 and a quantity of 10,000
- •Order #2 trades with order #5 with a price of 1.03 and a quantity of 25,000
- •Order #9 trades with order #5 with a price of 1.03 and a quantity of 15,000
- Order #8 trades with order #5 with a price of 1.03 and a quantity of 10,000

ORDER NO	QUANTITY	PRICE	PRICE	QUANTITY	ORDER NO
4	10,000	1.02			
6	20,000	1.02			
1	50,000	1.01			

2.0 IO order with better price does not change TCP

Enter a buy order (#8) during the IO session with a price of 1.04 and a quantity of 35,000.

Table 4 -Order Book By Order

ORDER NO	QUANTITY	PRICE	PRICE	QUANTITY	ORDER NO
7	20,000		1.00	10,000	3
8	35,000	1.04	1.03	60,000	5
2	25,000	1.03			
4	10,000	1.02			
6	20,000	1.02			
1	50,000	1.01			

Table 5 - Aggregates Order Book at the end of PRECLOSE IO Session

PRICE	CUMULATIVE BUY	CUMULATIVE SELL	TRADEABLE	IMBALANCE
1.04	35,000	70,000	35,000	45,000 (S)
1.03	80,000	70,000	70,000	10,000 (S)
1.02	110,000	10,000	10,000	100,000 (B)
1.01	160,000	10,000	10,000	150,000 (B)
1.00	160,000	10,000	10,000	150,000 (B)

The TCP is 1.03.

- Order #7 trades with order #3 with a price of 1.03 and a quantity of 10,000
- Order #7 trades with order #5 with a price of 1.03 and a quantity of 10,000
- IO-Session Order Order #2 trades with order #5 with a price of 1.03 and a quantity of 25,000
 - Order #8 partially trades with order #5 with a price of 1.03 and a quantity of 25,000
 - Orger #8 with balance of 10,000 units is expired

ORDER NO	QUANTITY	PRICE	PRICE	QUANTITY	ORDER NO
4	10,000	1.02			
6	20,000	1.02			
1	50,000	1.01			

Simulations/..2



3.0 IO order with better price changes TCP

Enter a buy order (#8) during the IO session with a price of 1.04 and a quantity of 55,000

Table 6 - Order Book By Order

 Tubic o Graci Book By Graci							
ORDER NO	QUANTITY	PRICE	PRICE	QUANTITY	ORDER NO		
7	20,000		1.00	10,000	3		
8	55,000	1.04	1.03	60,000	5		
2	25,000	1.03					
4	10,000	1.02					
6	20,000	1.02					
1	50,000	1.01					

Table 7- Aggregates Order Book at the end of PRECLOSE Session

PRICE	CUMULATIVE BUY	CUMULATIVE SELL	TRADEABLE	IMBALANCE
1.04	75,000	70,000	70,000	5,000 (B)
1.03	100,000	70,000	70,000	30,000 (B)
1.02	130,000	10,000	10,000	120,000 (B)
1.01	180,000	10,000	10,000	170,000 (B)
1.00	180,000	10,000	10,000	170,000 (B)

The TCP becomes 1.04.

Allocation sequence at end of auction:

- •Order #7 trades with order #3 with a price of 1.04 and a quantity of 10,000
- •Order #7 trades with order #5 with a price of 1.04 and a quantity of 10,000
- •Order #8 partially trades with order #5 with a price of 1.04 and a quantity of 50,000
- •Order #8 with balance of 5,000 units is expired

ORDER NO	QUANTITY	PRICE	PRICE	QUANTITY	ORDER NO
2	25,000	1.03			
4	10,000	1.02			
6	20,000	1.02			
1	50,000	1.01			

4.0 Order amendment during IO Session

Order 6 (table 6 above) price is amended to 1.04

Table 8- Order Book by Order

ORDER NO	QUANTITY	PRICE	PRICE	QUANTITY	ORDER NO
7	20,000		1.00	10,000	3
6	20,000	1.04	1.03	60,000	5
8	55,000	1.04			
2	25,000	1.03			
4	10,000	1.02			
1	50,000	1.01			

Table 9- Calculating the imbalance; order amendment

PRICE	CUMULATIVE BUY	CUMULATIVE SELL	TRADEABLE	IMBALANCE
1.04	95,000	70,000	70,000	25,000 (B)
1.03	120,000	70,000	70,000	30,000 (B)
1.02	130,000	10,000	10,000	120,000 (B)
1.01	180,000	10,000	10,000	170,000 (B)
1.00	180,000	10,000	10,000	170,000 (B)

The TCP is 1.04

Allocation sequence at end of auction:

- Order #7 trades with order #3 with a price of 1.04 and a quantity of 10,000
- Order #7 trades with order #5 with a price of 1.04 and a quantity of 10,000
- Order #6 trades with order #5 with a price of 1.04 and a quantity of 20,000
- Order #8 partially trades with order #5 with a price of 1.04 and a quantity of 30,000
- Order #8 with balance of 25,000 units is expired.

5.0 TCP changes during IO Session

The TCP is 1.03. Enter (#8) with a price of 1.03 and a quantity of 1,000,000

Table 10 - Order Book By Order

ORDER NO	QUANTITY	PRICE	PRICE	QUANTITY	ORDER NO
7	20,000		1.00	10,000	3
2	25,000	1.03	1.03	60,000	5
8	1,000,000	1.03			
4	10,000	1.02			
6	20,000	1.02			
1	50,000	1.01			

The TCP is 1.03. Order #8 causes the imbalance to flip.

Enter sell order #9 with a price of 1.00 and a quantity of 2,000,000.

Table 11 - Order Book By Order

ORDER NO	QUANTITY	PRICE	PRICE	QUANTITY	ORDER NO
7	20,000		1.00	10,000	3
2	25,000	1.03	1.00	2,000,000	9
8	1,000,000	1.03	1.03	60,000	5
4	10,000	1.02			
6	20,000	1.02			
1	50,000	1.01			

The TCP is now 1.00.

Simulations/..3



6.0 IO Order Price Validation (Buy side)

The TCP at the end of Preclose session is 1.03

Table 12 - Order Book By Order

ORDER NO	QUANTITY	PRICE	PRICE	QUANTITY	ORDER NO
7	20,000		1.00	10,000	3
2	25,000	1.03	1.03	60,000	5
4	10,000	1.02			
6	20,000	1.02			
1	50,000	1.01			

7.0 IO Order Price Validation (Sell side)

Table 13 - Order Book By Order

ORDER NO	QUANTITY	PRICE	PRICE	QUANTITY	ORDER NO
1	50,000	1.00	1.00	20,000	2

The TCP is 1.00.

The imbalance is calculated as illustrated in the table below.

PRICE	CUMULATIVE BUY	CUMULATIVE SELL	TRADEABLE	IMBALANCE
1.00	50,000	20,000	20,000	30,000 (B)

Enter a sell order during the IO session with a price of 1.01 and a quantity of 25,000. The order is rejected as the order price is not less than or equal to the TCP.

7.1 IO Order Rejection

Enter a buy order during the IO session with a price of 1.01 and a quantity of 25,000. The order is rejected as the order imbalance is on the buy side therefore only sell orders are accepted.

8.0 NSE Official Opening Price

Previous Close Price was 0.97

Table 15 - Order Book By Order

Table 15 Order Book By Order							
Order No	Aggregate	Qty	Price	Price	Qty	Aggregate	Order No
1	55,000	55,000	0.98	0.97	3,000	3,000	2
3	89,000	34,000	0.98	0.98	63,000	66,000	5
4	154,000	65,000	0.97	0.98	40,000	106,000	6
7	254,000	100,000	0.96	0.99	3,368	109,368	8
11	324,000	70,000	0.95	0.99	60,000	169,368	9
				0.99	330,000	499,368	10
				0.99	45,790	545,158	12

Table 15 -Aggregates Order Book at the end of PRECLOSE IO Session

Price	Cummulative Buy	Cummulative Sell	Tradable	Imbalance
0.99	0	545158	0	545,158 (S)
0.98	89,000	106000	89,000	17,000 (S)
0.97	154,000	3000	3,000	151,000 (B)
0.96	254,000	0		254,000 (B)
0.95	324,000	0		324,000 (B)

The TCP is 0.98 and there's a Sell Imbalance

Enter a buy order during the IO session with a price of 0.98 and a quantity of 15,000. The order i accepted

Allocation sequence at end of auction:

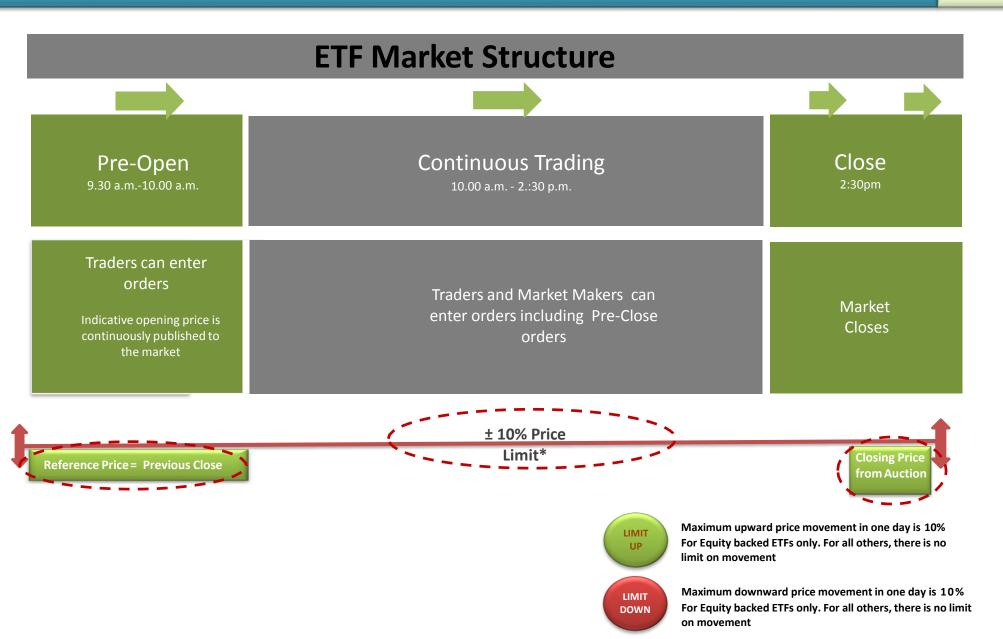
- •Order #1 trades with order #2 with a price of 0.98 and a quantity of 3,000
- •Order #1 partially with order #5 with a price of 0.98 and a quantity of 52,000
- •Order #3 partially trades with order #5 with a price of 0.98 and a quantity of 11,000
- •Order #3 partially trades with order #6 with a price of 0.98 and a quantity of 23,000
- •Order #3 partially trades with order #12 with a price of 0.98 and a quantity of 15,000
- •Order #12 with balance of 2,000 units is expired

Previous Close	NOOP	TOV	ТОР
0.97	0.98	89,000	04.98

ETF and Fixed Income Market Structures

Market Structure- ETFs





Trading Schedule- ETFs



Session	Time	Order Type	Activities	Order Duration	Price Limit
Pre-Open	9:30	Limit Quotes	Order Entry/Amendment/Withdrawal Calculate TOP/TOV (Visible to Market Control)	Good Till Open Good Till Date Day	
Continuous Trading	10:00	Limit Market Crossing Negotiated Private FAK FOK AON Quotes	Order Entry/Amendment/Matching	Immediate Day Good Till Date Pre-Close	+/-10% for Equity ETFs only
Close	14:30	-	-	-	
End of Day	15:00	-	-	-	

ETF Market	LULD
Equity ETFs	10% LULD for the entire trading session to mirror the Equity Market Structure.
Fixed Income ETFs	No Limit
Commodity/Currency ETFs & other underlying securities that trade for at least 24 hours	No Limit

Market Structure- Fixed Income





All auction periods have been removed and the Fixed Income market opens at 10am and trades until close of the market at 2.30pm

Trading Schedule- Fixed Income



Session	Time	Order Type	Activities	Order Duration	Price Limit
Continuous Trading	10:00	Limit Market Crossing Negotiated Private FAK FOK AON Quotes	Order Entry/Amendment/Matching	Immediate Day Good Till Date Pre-Close	No Limit
Close	14:30	-	-	-	
End of Day	15:00	-	-	-	



Visit our website today!

www.nse.com.ng

"A truly user-friendly experience"

NEW & IMPROVED WEBSITE

Featuring Intuitive navigation • Enhanced view of listed securities
• Detailed quotes and charting • Site-wide search • Mobile access
• Easy-to-find information • Social media integration •
Improved site load-time • Enhanced content

